Introduction to IC Manufacturing Technology

It would probably be interesting to spend a little time seeing how integrated circuits are made. This chapter will be long on description, and rather short on equations (yay!). This is not to say that there is not a lot of analytical work in the IC fabrication process. It's just that things get **very** complicated in a hurry, and so we probably are better off just looking at most processes from a qualitative point of view.

Let's start out by taking a look at the state of the industry, and remark on a few trends. <u>Figure 1</u> is a plot of IC sales in the United States over the past 30 years. This might not be a bad field to get into! Maybe there will be a job or two out there when you are ready to graduate.

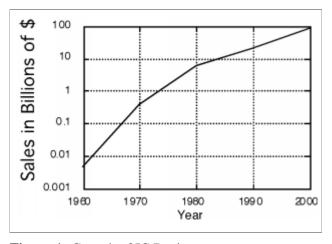


Figure 1: Growth of IC Business

There has been a steady shift away from bipolar technology to MOS as is shown in <u>Figure 2</u>. Currently, about 90% of the market is composed of MOS devices, and only about 10% of bipolar. This is likely to be the case for some time to come. The change in slope, where MOS starts taking over from bipolar at a more rapid rate about 1987 is when CMOS technology really started to come into heavy use. At that point, bipolar TTL logic essentially faded to zero.

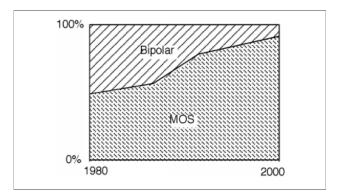


Figure 2: Percentage of Business

As you probably are aware, devices have been getting smaller and smaller, and chips have been getting bigger and bigger with time. A most <u>impressive plot</u> is one which shows the number of components/chip as a function of time.

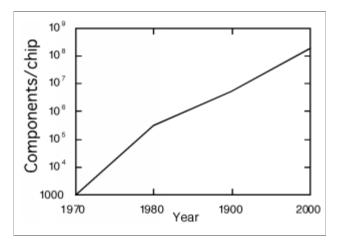


Figure 3: Number of transistors/chip

One of the main drivers for this has been feature size, which shows the same nearly exponential behavior as components/chip. This is plotted in Figure 4 for your education. What is interesting to note about this is that certain "doom sayers" have been predicting an abrupt halt to this curve for some time now. It stands to reason that you can not image something which is finer than λ , the wavelength of the light you use to project it with. However, by going to the ultraviolet, and using a variety of image enhancing techniques, lithographic engineers continue to be able to make finer and finer structures.

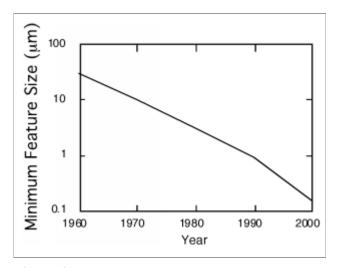


Figure 4: Feature size with time